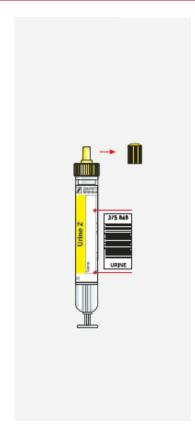
## **Urine Monovette® - User Guide**



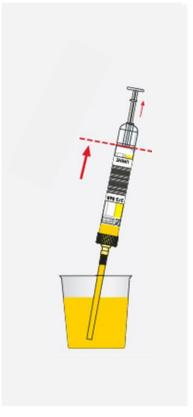


When using a barcode label, attached it along the printed line and/or place it in **a exact vertical** position.

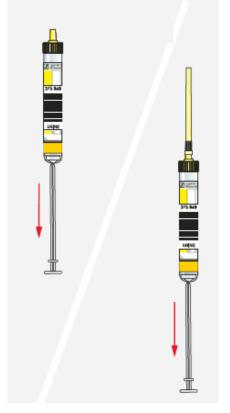
Remove stopper and keep for later use!



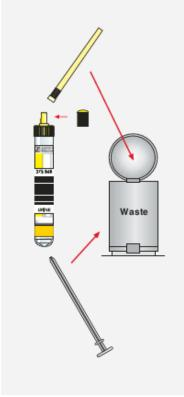
Disinfect the septum in accordance with internal guidelines.
Insert the Luer tip into the septum.
Attach aspiration tip.



Insert the aspiration tip into the container and fill the Urine Monovette® up to base line.



Hold the Urine Monovette® in a vertical position and withdraw the piston rod in downward direction until it locks into its base to empty the aspiration tip.



Remove the aspiration tip, break off the piston rod and discard both. Replace the stopper.

Please follow the bold printed notes.

